

The Amarok



Uncompromising off-road. Spirited on the ashphalt. The Amarok combines everything that you expect from an exclusive, premium, class leading vehicle.

Unique drive combination.

The enhanced grip with the option of Permanent 4x4 (4MOTION) with 8-speed automatic gearbox.

Powerful Diesel engines.

Choice of three engines - a responsive 2.0L 4-cylinder engine with 132kW of power and up to 420Nm of torque (400Nm for manual transmission) and two V6 3.0L engines - 165kW with 550Nm of torque (500Nm for manual transmission) or 190kW and 580Nm of torque.

High level of grip on every terrain. Outstanding off-road ABS and

Hill Descent Assist.

Striking exterior design.

An aggressive exterior look, combined with alloy wheels, makes the Amarok range everything you expect from a premium, class leading vehicle.

Modern interior design.

Redesigned dash panel, including air-vents and upper dash storage space.

Advanced infotainment systems.

New audio and navigation system, along with App-Connect[~] and voice recognition.

Overboost.

Unique to Amarok V6 models you can have more overtaking power on tap with a quick burst delivering up to 180kW for TDI500 and TDI550 variants or 200kW for TDI580.

Multi-Collision Braking

System^{*}. This new system triggers braking post collision to help prevent secondary collisions.

Largest tray in its class.

With a load area over 2.5m² in area and ab to fit a pallet between the wheel arches.

Stopping Power.

Unique to the Amarok V6 models are 332mm disc brakes up front and 300mm disc brakes in the rear.

~App-Connect is compatible for selected apps with the latest smartphone versions of iOS and Android, active data service, and connection cable (sold separately).
*Safety technologies are designed to assist the driver, but should not be used as a substitute for safe driving practices.



Amarok V6 Range

4 Cylinder Range

Dual Cab 4x2:

- 16-inch steel wheels
- Height adjustable front seats
- Power mirrors with heating function
- $\boldsymbol{\cdot}$ Power windows with one-touch up and down
- Climatic air-conditioning
- \cdot Rear bench seat with 3 child seat anchor points
- Heavy duty rubber flooring
- Centre console storage compartment with lid
- 3 point seat belts and headrests for all seating positions
- High level stop light incorporating lighting for tray area
- · Leather-covered multi-function steering wheel
- Instrument cluster with multi-function Plus display
- Cruise control
- Composition Media system
- App-Connect~ USB interface
- Multi-Collision Braking system*

Core 4x4:

- Dual Cab 4x2, Plus:
- \cdot Selectable or Permanent 4x4 (4MOTION) systems
- Engine under body protection (plate type)
- 16-inch Korama alloy wheels
- Pirelli ATR tyres (245/70 R16)
- \cdot Rear bumper, with integrated step
- Rear parking sensors
- Rear View Camera*
- · Core 4x4 decal on tub sides

Standard equipment Amarok Core V6.

Exterior

- 17-inch Posadas alloy wheels
- Radiator grille with chrome element
- Extended wheel arches
- Front fog lights

Interior

- Austin cloth seat upholstery
- Instrument cluster with multi-function Plus display
- Leather-covered multi-function steering wheel
- Cruise control
- Single Zone air conditioning system
- Composition Media audio system
- App-Connect[~] USB interface
- Rear parking sensors with Rear View Camera*

Core V6

Multi-Collision Braking system*

Standard equipment Amarok Sportline V6.

Core V6, plus:

Exterior

- 18-inch Manaus alloy wheels
- Radiator grille with chrome elements
- Comfort closing rear tailgate
- Colour-coated exterior mirrors, partially chromed
- Rear privacy glass
- Rear bumper, chromed, with integrated step
 Tinted tail lights

Interior

- Salipra cloth seat upholstery
- Dash panel with decorative inserts in bright silver
- Dual-zone Climatronic air conditioning system
- Four 12V sockets, (three in cabin and one in tray)

Sportline V6

 Front and rear parking sensors with Rear View Camera*

-App-Connect is compatible for selected apps with the latest smartphone versions of iOS and Android, active data service, and connection cable (sold separately). *Safety technologies are designed to assist the driver, but should not be used as a substitute for safe driving practices.

Standard Equipment Amarok Highline V6.

Sportline V6, plus:

Exterior

- Bi-xenon headlights with LED daytime running lights
- Stainless steel styling bar
- Stainless steel side steps
- Front fog lights with cornering function

Highline V6

Interior

- Discover Media navigation system
- Alarm with interior monitoring
- Safelock (deadlocking) system

Standard equipment Amarok Ultimate V6 580.

Highline V6 580 Black, plus:

Exterior

- Silver 20-inch Talca alloy wheels
- Stainless steel styling bar (long design)
- Stainless steel side steps with LED lighting
- Special cargo area coating

Interior

Ultimate V6

- Nappa leather appointed upholstery[#] in black
- ergoComfort seats for driver and front passenger (14-way electric, 2-way manual)
- Instrument cluster with Premium Colour
- multi-function display
- Leather-covered multi-function steering wheel with paddle shifters
- Stainless steel pedals
- Tailored carpet mats

Standard Equipment Amarok Highline V6 580 Black.

Highline V6, plus:

- TDI580 engine with 190kW of power (200kW on over-boost) and 580Nm of torque

Exterior

- Black 20-inch Talca alloy wheels
- Gloss black styling bar (long design)
- Gloss black side bars (no step)
- Gloss black painted exterior mirrors
- Gross black and chrome grille

Interior

Black headlining & pillar trims



#Leather appointed seats have a combination of genuine and artificial leather, but are not wholly leather.

When Power Is Everythin

The 2.0L TDI 4-cylinder engine with up to 132kW of power and 420Nm of torque.

The legendary Volkswagen Commercial Vehicle 2.0L TDI engine has proven itself as worksite and bush trail ready. With not one but two Turbo-chargers, this Bi-turbo unit delivers power and torque from super low revs ensuring a smoother and more enjoyable driving experience.

2.0L TDI400 (132kW, 400Nm). Fuel consumption 9.2L / 100km**

2.0L TDI420 (132kW, 420Nm). 4x2: Fuel consumption 10.0L / 100km** 4x4: Fuel consumption 10.1L / 100km**



**Fuel consumption figures according to Australian Design Rule (ADR) 81/02 derived from laboratory testing. Factors including but not limited to driving style, road and traffic conditions, environmental influences, vehicle condition and accessories fitted, will in practice in the real world lead to figures which generally differ from those advertised. Advertised figures are meant for comparison amongst vehicles only.

3.0L TDI500 (165kW, 500Nm). Overboost function up to 180kW

Fuel consumption: 11.4L / 100km**

CO2 emissions: 254 g/km

3.0L TDI550 (165kW, 550Nm). overboost function up to 180kW

Fuel consumption: 10.6L / 100km**

 CO_2 emissions: 236 g/km

3.0L TDI580 (190kW, 580Nm). overboost function up to 200kW

Fuel consumption: 9.6L / 100km**

 CO_2 emissions: 234 g/km



V6 3.0L TDI engine is available in two power outputs producing 165kW and 550Nm of torque (500Nm for manual transmissions) or 190kW and 580Nm of torque.

Powerful like no other: the 6-cylinder turbodiesel engine has more than enough power reserves even in the most demanding situations. With Overboost, you can ramp up the power even more when you need it most with a quick burst of either up to 180kW or 200kW, depending on your engine, while also prolonging maximum torque delivery. Optimised in 3rd and 4th gear, the Overboost function increases the engine's output for up to ten seconds, making it ideal for overtaking.



Permanent 4MOTION





OI Permanent 4x4. This always-on 4x4 system with Torsen differential excels on all surfaces. Torque is mechanically distributed from front to rear (40:60) with the ability to drive distribution to each wheel optimised by traction control intervention.

O2 Selectable 4x4. The 4x4 drive system with a transfer case enables the front wheels to be electrically engaged and disengaged while driving. On steep inclines or longer stretches of challenging terrain an additional reduction gear set can also be engaged (available with manual transmission only).



03 8-speed automatic gearbox. The Amarok is the only vehicle in its class that offers the flexibility and performance of the 8-speed automatic transmission. The 1st gear is designed for off-road driving, whereas the 8th gear is optimised for economy driving at highway speeds.

6-speed manual gearbox and Selectable 4x4 4MOTION (not illustrated). The robust 6-speed manual gearbox offers responsive and smooth gear changes for all driving conditions. The manual transmission is combined with the dual range Selectable 4x4 system (available on Core models only).





OI Side slope angle. The broad track of the Amarok provides enormous stability even when driving along slopes with up to a 50° incline.¹

O2 High-climbing ability. The Amarok handles 100% (45°) grades with up to maximum payload.¹

Off-road ABS. Once activated, the wheels lock when braking on loose surfaces with a larger interval, essentially creating a wedge which significantly reduces the braking distance. This noticeably increases the driving safety.

O4 Approach/departure angle and wading depth. The maximum slope angle for the new Amarok is 28.0° at the front and 23.6° at the rear. It can handle pools with a wading depth of 500 mm.

100% incline, 50° gradient and outstanding off-road ABS.

Asphalt, dirt, gravel. In the Amarok you will experience the ultimate in driving capability on almost any terrain. It combines high ground clearance with rigid body stability along with the proven 4MOTION all-wheel drive system. This vehicle also comes into its own on the road, with the Torsen[®] differential significantly increasing traction while cornering.

KING



1 Figures may vary depending on the equipment line and engine type. Please note that these are statically calculated figures.



Cockpit with premium equipment and the only vehicle in its class with ergoComfort seats.

The Amarok Ultimate (shown) offers a premium leather appointed upholstery seats[#] with additional under-seat storage, rear grab handles and individual map lamps. In addition, the Amarok Ultimate offers a leather-wrapped multi-function steering wheel with shift paddles as well as front 14-way adjustable ergoComfort seats.

Leather appointed seats have a combination of genuine and artificial leather, but are not wholly leather.





01 Composition Media system

The crystal clear 6.33" colour touch screen is packed with the latest multimedia functions, including App-Connect~ and Bluetooth[®]. For added convenience the telephone functions can be voice activated. | DC | CE | CE6 | SL |



Discover Media navigation system. In addition to the functions of the Composition Media radio system with six loud speakers, there is a second integrated SD-card slot which is compatible with the SD-card with the map data. |HL|UL|HLB|



[~]App-Connect is compatible for selected apps with the latest smartphone versions of iOS and Android, active data service, and connection cable (sold separately).



02 App-Connect[~]

With this function, selected apps are mirrored from your smart phone to the touch screen of the radio or navigation system display via the USB port and controlled using the touchscreen. | DC | CE | CE6 | SL | HL | HLB | UL |



04 Voice Control. You are free to operate the telephone and audio

functions without taking your hands off the steering wheel. Furthermore, you can call up virtually all menus and notifications on the radio using voice control. |DC|CE|CE|CE6|SL|HL|HLB|UL|

OS Climatronic air conditioning. This system offers 2-zone temperature control for the driver and front passenger. Depending on the intensity of the sun's rays and the outside temperature, the air conditioning adds more or less cool air accordingly. |SL|HL| HLB|UL|



O1 Cargo area coating. The UV-resistant special coating in anthracite provides excellent protection against mechanical and chemical wear. | UL |



Load light. The exterior load light helps illuminate the tray, ideal for early starts or late finishes
 DC | CE | CE6 | SL | HL | HLB | UL |

The smoothest moving tailgate. The comfort feature makes opening and closing the tailgate a breeze, while still rated to carry up to 200kg. | SL | HL | HLB | UL |

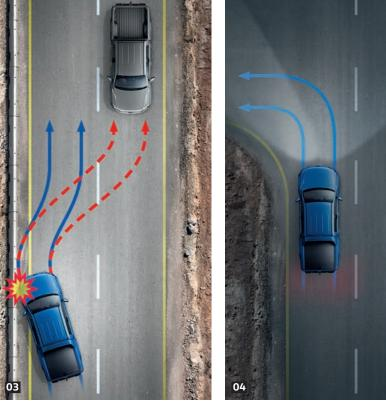
12V socket (not illustrated). A 12V socket is fitted on the inside of the left side panel. | SL | HL | HLB | UL |

Packs A Pallet

The widest tray in its class. No other pickup provides so much space between the wheel arches: the loading width of 1,222 mm even enables Euro pallets to be loaded crosswise. The spacious cargo box with a 2.52 m² load surface features convincing dimensions – such as the 508 mm high side panels and the low loading sill height of 780 mm.

| DC | Dual Cab 4x2 AT | CE | Core | CE6 | Core V6 | SL | Sportline | HL | Highline | HLB | Highline 580 Black | UL | Ultimate Standard equipment Optional extra





Safety systems*.

D3 Automatic Post-Collision Braking System. Triggers braking after a collision, with the aim of preventing secondary collisions. After a short delay, the vehicle begins phased braking action down to 10 km/h. |DC | CE | CE6 | SL | HL | HLB | UL |

Electronic Stability Programme (not illustrated). Prevents under or over-steering via targeted braking of individual wheels. |DC|CE|CE6|SL|HL|HLB|UL|

Front and head/thorax airbags (not illustrated) for the driver and front passenger.

Height-adjustable head restraints (not illustrated) and 3-point seatbelts are featured throughout, with pretensioners on the front seats. |DC|CE|CE6|SL|HL|HLB|UL|

332mm disc brakes in the front, 300mm disc brakes in the rear (not illustrated). Offer an optimum performance during high brake loads. |CE6|SL|HL|HLB|UL|

Trailer Stabilisation (not illustrated). Configured for the Genuine Volkswagen tow bar wiring to compliment the Electronic Stability Programme, helping to reduce trailer sway. | DC | CE | CE6 | SL | HL | HLB | UL |



Driver assistance systems*.

Static cornering light. Ensures optimal visibility in poor weather conditions. The fog light nearest to the corner illuminates the roadside when turning. | HL | HLB | UL |

OS Rear View Camera. Simplifies reversing by showing a limited view of the area behind the vehicle on the display. Static guidelines facilitate the parking process. | DC | CE | CE6 | SL | HL | HLB | UL |

Hill Start Assist (not illustrated). Prevents the vehicle from rolling back on inclines and makes it easier to start off on uphill slopes. |DC|CE|CE6|SL|HL|HLB|UL|

POFF slo ROAD ar

REAR

Hill Descent Assist (not illustrated). Allows you to drive down slopes in a safe, controlled way by governing the engine speed and applying the brakes, if necessary. |CE|CE6|SL|HL|HLB |UL|



Park Pilot (not illustrated). Emits audible warnings when obstacles are detected behind the vehicle when parking. | DC | CE | CE6 |

Emits audible warnings at the front and rear of the vehicle when parking. $\ |$ SL | HL | HLB | UL |



Cruise control (not illustrated). As of a speed of 30 km/h, it maintains the set speed depending on uphill and downhill inclines. |DC|CE|CE6|SL|HL|HLB|UL|

(!) Tyre ther check

Tyre Pressure Monitoring System (not illustrated). Warns when there is a deviation in tyre pressure and indicates the driver to check tyre pressure as soon as possible. |**HL**|**HLB**|**UL**|

Hechanical rear differential lock (not illustrated). When activated ensures both rear wheels receive the same amount of power and rotations. This offers optimal traction on sandy or slippery surfaces. |DC|CE|CE6|SL|HL|HLB|UL|



OI Roll cover. The lockable load compartment cover protects the cargo from prying eyes. Accessory | DC | CE | CE6 | SL | HL | UL |

O2 Styling bar (long). This impressive styling bar enhances the look of the Amarok. The Ultimate model has a stainless steel finish, while the Highline 580 Black model has a gloss black bar. | HLB | UL |

Sporty and distinctive front design with 18-inch 'Manaus' alloy wheels.

With its stainless steel styling bar and side steps, the Amarok Highline model creates a strong impression. The frontal design features two double chrome strips, honeycomb grille highlights and a more aggressive fog light design.

| DC | Dual Cab 4x2 AT | CE | Core | CE6 | Core V6 | SL | Sportline | HL | Highline | HLB | Highline 580 Black | UL | Ultimate Standard equipment Optional extra



Technical Specifications - 4 Cylinder Range

Engine	TDI420 4x2	TDI400 4x4	TDI420 4x4			
Туре	4 cylinder Bi-turbo diesel, DOHC, 16 valve					
Cubic capacity, litres/cc	2.0 / 1,968					
Max power, kW @ rpm	132 @ 4,000	132 @ 4,000	132 @ 4,000			
Max torque, Nm @ rpm	420 @ 1,750	400 @ 1,500 - 2,250	420 @ 1,750			
Compression ratio	16.5:1					
Fuel system	Common Rail Direct Injection					
Exhaust emission control	Water-cooled exhaust gas recirculation	(EGR), catalytic converter and diesel particulate filter (DP	F)			
Fuel type (Recommended)	Diesel EN 590					
Transmission	8 Speed Automatic	6 Speed Manual	8 Speed Automatic			
Driven wheels	4x2 Rear Wheel Drive	4x4 (4MOTION) Selectable	4x4 (4MOTION) Permanent			
Gear Ratios	Final Drive: 3.70	Final Drive: 4.10	Final Drive: 3.70			
	1st Gear: 4.714	1st Gear: 3.583	1st Gear: 4.714			
	2nd Gear: 3.143	2nd Gear: 1.889	2nd Gear: 3.143			
	3rd Gear: 2.106	3rd Gear: 1.114	3rd Gear: 2.106			
	4th Gear: 1.667	4th Gear: 1.00	4th Gear: 1.667			
	5th Gear: 1.285	5th Gear: 0.564	5th Gear: 1.285			
	6th Gear: 1.00	6th Gear: 0.473	6th Gear: 1.00			
	7th Gear: 0.839		7th Gear: 0.839			
	8th Gear: 0.667		8th Gear: 0.667			
	Reverse Gear: 3.300	Reverse Gear: 3.250	Reverse Gear: 3.300			
Fuel consumption**						
Combined, L/100km	8.4	8.0	8.5			
Urban, L/100km	10.0	9.2	10.1			
Extra Urban, L/100km	7.6	7.3	7.6			
CO₂ emissions, g/km	224	211	224			
Fuel tank capacity, litres	80	80	80			
Towbar Capacity [*]						
Braked, kg	3,000					
Unbraked, kg	750					
Towball load limit, kg	300					

**Fuel consumption figures according to Australian Design Rules (ADR) 81/02 derived from laboratory testing. Factors including but not limited to driving style, road and traffic conditions, environmental influences, vehicle condition and accessories fitted, will in practice in the real world lead to figures which generally differ from those advertised. Advertised figures are meant for comparison amongst vehicles only.

#When fitted with Volkswagen Genuine Tow Bar. Towing capacities are applicable to Volkswagen Genuine Accessory Tow Bar. Towing capacity figures and actual towing capacity depends on factors including the laden mass of the vehicle, driving conditions and fitment of any accessories. Volkswagen Group Australia does not endorse or will not be held liable for any claim, loss or damage arising from the use or fitment of electronic trailer brakes.

Technical Specifications - 4 Cylinder Range

Running Gear	2.0 litre, 4 cylinder TDI					
Suspension						
Front axle	Transverse link with A-frame arm double wishbone and anti-roll bar					
Rear axle	Multi-layer rigid axle with leaf spring and stabiliser bar					
Steering	Power assisted rack & pinion steering					
Brake systems	Anti-lock Braking System (ABS) with Electronic Brake-pressure Distribution (EBD), Brake Assist and Electronic Stabilisation Program (ESP)					
Brakes						
Front / Rear, mm	303, Ventilated Discs / 292, Drum					
Brake systems	ESP, off-road ABS, ASR, EDL, Hill Holder, Brake Assist, Traction Control and Off-Road ABS including Hill Descent					
Turning circle, m	12.95					
Weights	TDI420 4x2 Core	TDI400 4x4 Core	TDI420 4x4 Core			
Unladen Mass, kg	1,885	2,007	2,022			
Payload, kg	1,155	1,033	1,018			
Gross Vehicle Mass (GVM) kg	3,040 3,040 3,040					
Gross Combined Mass (GCM) kg	5,550 5,550 5,550					
Roof load, kg	100	100	100			

Dimensions

Exterior Dimensions	TDI420 4x2	TDI400 Core 4x4	TDI420 Core 4x4	
Overall length mm	5,181	5,254	5,254	
Width mm	1,944	1,944	1,954	
Width incl. mirrors mm	2,228	2,228	2,228	
Height mm	t mm 1,834		1,878^	
Wheelbase mm	Ibase mm 3,095		3,095	
Ground clearance mm	d clearance mm 230		226	
Entry angle 28.0		28.0	28.0	
Departure angle 28.0		23.6	23.6	
Ramp angle	23.0	23.0	23.0	
Wading depth, mm	500	500	500	

Tray Dimensions

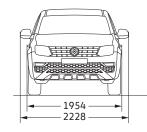
Length, mm	_1,555
Width, mm (Max.)	1,620
Width, mm (between wheel arches)	1,222
Tailgate opening, mm (Max.)	1,364
Height (tailgate), mm	508
Height from ground, mm	780

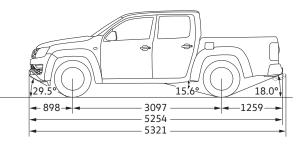
^ Including sports bar

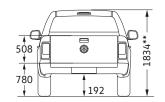
[‡]Payload is defined as the Gross Vehicle Mass (GVM) minus the Kerb Mass. Payload is the maximum combined weight of occupants, cargo, added structures and tow ball down weight (when towing). GVM must not be exceeded.

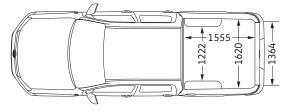
**Height shown without sports bar.

Amarok Dual Cab









Technical Specifications - 6 Cylinder Range

			~				1	160
Engine	3.0 litre V6 TDI500	3.0 litre V	5 TDI550		3.0 litre V6 TDI580		5	500 Nm 140
Туре	6 cylinder turbo diesel, 24 valve	6 cylinder turbo diesel, 24 valve		6 cylinder turbo dies	el, 24 valve	<u> </u>	50 120 3	
Cubic capacity, litres/cc	3.0 / 2,967	3.0 / 2,967	7		3.0 / 2,967		4 torque [Nm]	
Max power, kW @ rpm	165 @ 3,250 - 4,500	165 @ 2,5	00 - 4,500		190 @ 3,250 - 4,500)	torq	850 80
Max torque, Nm @ rpm	500 @ 1,250 - 3,000	550 @ 1,5	00 - 2,500		580 @ 1,400 - 3,000)		60
Compression ratio	17.0:1	17.0:1			17.0:1			
Fuel system	Bosch EDC17 electronic engine control unit	Bosch EDC	17 electronic eng	ine control unit	Bosch EDC17 electronic engine control unit			40
Exhaust emission control	Water-cooled exhaust gas recirculation (EGR), catalytic converter and diesel particulate filter (DPF)	Water-cooled exhaust gas recirculation (EGR), catalytic converter and diesel particulate filter (DPF)		Water-cooled exhaust gas recirculation (EGR), catalytic converter and diesel particulate filter (DPF)		2	20 1000 2000 3000 4000 5000	
Fuel type (Recommended)	Diesel EN 590	Diesel EN 590		Diesel EN 590			engine speed [rpm]	
Transmission	6 Speed Manual	8 Speed A	utomatic		8 Speed Automatic		2	3.0 I V6 TD1550
Driven wheels	4x4 (4MOTION) Selectable	·	ION) Permanent		4x4 (4MOTION) Permanent		×	
Gear Ratios	1st Gear: 5.070	1st Gear: 4	,		1st Gear: 4.714		9	.80 600 600
	2nd Gear: 2.614	2nd Gear:			2nd Gear: 3.143		H 1	550
	210 Gear: 2.014 210 Gear: 5.143 210 Gear: 5.143 3rd Gear: 1.524 3rd Gear: 2.106 3rd Gear: 2.106 4th Gear: 1.000 4th Gear: 1.667 4th Gear: 1.667			1	40 500			
				₹ 1	20 450 <u>E</u>			
	5th Gear: 0.770	5th Gear: 1	1.285		5th Gear: 1.285		[[KM] output [kM]	
	6th Gear: 0.657	6th Gear: 1.00 6th Gear: 1.00			outp	80 350 \$		
	Reverse Gear: 4.823	7th Gear: (7th Gear: 0.839			60 300
		8th Gear: (0.667		8th Gear: 0.667			40 250
		Reverse G	ear: 3.317		Reverse Gear: 3.317			20 200
Performance [#]								1000 2000 3000 4000 5000
0 – 100km/h, seconds	XX	7.9		7.3			engine speed [rpm]	
Fuel consumption**								
Combined, L/100km	9.7	9.0			8.9			3.0 I V6 TDI580 220
Urban, L/100km	11.4	10.6			9.6		6 100 kW	200
Extra Urban, L/100km	8.6	8.1			8.5		Š	580 Nm
CO₂ emissions, g/km	254	236		234		6	550 160	
Fuel tank capacity, litres	80	80			80			
Towbar Capacity≠	Core V6 Manual	Core V6	Sportline V6	Highline V6	Highline 580 Black	Ultimate V6		
Braked kg	3,000	3,500	3,500	3,500	3,500	3,500	4 torque [Nm]	
Unbraked, kg	750	750	750	750	750	750	torqu	850 80 80
Towball load limit, kg	300	300	300	300	300	300		60 60
<u> </u>								80

#Please note figures are sourced from overseas data where equipment levels by model variant may vary.

**Fuel consumption figures according to Australian Design Rules (ADR) 81/02 derived from laboratory testing. Factors including but not limited to driving style, road and traffic conditions, environmental influences, vehicle condition and accessories fitted, will in practice in the real world lead to figures which generally differ from those advertised. Advertised figures are meant for comparison amongst vehicles only.

#When fitted with Volkswagen Genuine Tow Bar. Towing capacities are applicable to Volkswagen Genuine Accessory Tow Bar. Towing capacity figures are maximum figures and actual towing capacity depends on factors including the laden mass of the vehicle, driving conditions and fitment of any accessories. Volkswagen Group Australia does not endorse or will not be held liable for any claim, loss or damage arising from the use or fitment of electronic trailer brakes.

65kW

650

600

3.0 | V6 TD1500

165 kW

200

180

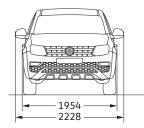
Technical Specifications - 6 Cylinder Range

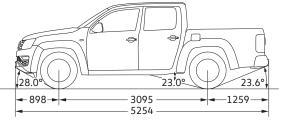
with A-frame arm, double wish	
with A-frame arm, double wish	
Transverse link with A-frame arm, double wishbone and anti-roll bar	
Multi-layer rigid axle with leaf spring and stabiliser bar	
Power assisted rack & pinion steering	
Ventilated, 332 / Ventilated, 300	
ESP, ABS, ASR, EDL, Hill Holder, Brake Assist, Traction Control and Off-Road ABS including HillDescent	
12.95	
Black Ultimate V6	
2,244	
836	
3,080	
6,000	
100	
-	836 3,080 6,000

Dimensions

Exterior Dimensions	3.0 litre V6 TDI500	3.0 litre V6 TDI550	3.0 litre V6 TDI580	
Overall length, mm	5,254	5,254	5,254	
Width, mm	1,954	1,954	1,954	
Width incl. mirrors, mm	2,228	2,228	2,228	
Height, mm (HL)	1,878	1,878	1,878	
Height, mm (UL)	1,834	1,834	1,834	
Wheelbase, mm	3,095	3,095	3,095	
Ground clearance, mm	192	192	192	
ntry angle 28.0°		28.0°	28.0°	
Departure angle 23.6°		23.6°	23.6°	
Ramp angle	np angle 23.0°		23.0°	
Wading depth, mm	500	500	500	
Track Front/Rear, mm	1,654 / 1,658	1,654 / 1,658	1,654 / 1,658	

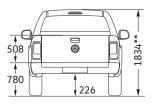
Amarok Dual Cab (with wheel arch flares and rear step bumper)

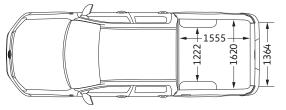




Tray Dimensions

Length, mm	1,555	1,555	1,555
Width, mm (Max.)	1,620	1,620	1,620
Width, mm (between wheel arches)	1,222	1,222	1,222
Tailgate opening, mm (Max.)	1,364	1,364	1,364
Height (tailgate,) mm	508	508	508
Height from ground, mm	780	780	780





° Track figures are based on rim off-set of 45

[‡]Payload is defined as the Gross Vehicle Mass (GVM) minus the Kerb Mass. Payload is the maximum combined weight of occupants, cargo, added structures

and tow ball down weight (when towing). GVM must not be exceeded.

**Height shown without sports bar.

Volkswagen Accessories

Volkswagen Genuine Accessories ensures your Amarok remains 100% Volkswagen. The extensive range of Amarok Genuine Accessories provides you with the opportunity to adapt your Amarok even more precisely to your individual needs. From interior to exterior solutions, styling options, Volkswagen Genuine Accessories perfectly compliments your Amarok.

For the full range, please visit www.volkswagen.com.au/en/owners/volkswagen-accessories.html









D 17" Rocadura alloy wheel Part.no 2H0071497AFZZ (gloss machined)



01 19" Aragonit alloy wheel

Part.no 2H0071499AX1 (Gloss black)

04 Roof bars

Part.no VGA071126AM17 (Flush mount) Part.no VGA071126AM17C (Commercial)



05 Black Side steps Part.no 2H0071691L041

02 18" Durban alloy wheel

Part.no 2H6071498Z98 (matte black)



06 Black Styling bar Part.no 2H0071000ENP1

Overseas models are shown for illustrative purposes only. Optional accessories and tyres at extra cost. Please note that the above accessories may have an effect on fuel efficiency.



07 Towbar

Part.no 2H6092134 (3.5 Tonne towbar for Amarok V6 auto only - MY18 onwards) Part.no 2H0092134A (3.0 Tonne towbar for Amarok with bumper) Part.no 2H0092134B (3.0 Tonne towbar for Amarok without bumper)



08 Amarok Platform system

Part.no VGA2H6421AM17



09 Amarok roll cover



08 Tonneau Cover

Part.no VGA2H7071778 (to suit without sports bars) Part.no VGA2H7071778A (to suit with highline sports bars)



11 Cargo Manager

Part.no 2H6061166 (Only compatible with the roll cover)



12 Amarok 5-piece liner Part.no VGA2H7061164



13 Amarok EZDown[®] tailgate damper

Part.no VGA2H00ED0800 (with torsion bar) Part.no VGA2H00ED0300 (without torsion bar)



14 Amarok Alloy tray range



15 Amarok bonnet protector

Part.no VGA823010S (tinted black) Part.no VGA823010 (clear)



Rubber floor mats setPart.no 2H206150282V (front)Part.no 2H006151282V (rear)




17 Slimline Weathershields (front and rear)

Part.no VGA845015S (tinted/black) Part.no VGA845015 (clear)



18 Running boards Part.no 2H0071691B

Seat upholstery.









- **O1** Austin cloth seat upholstery in Titanium Black and Moon Rock Grey | DC | CE | CE6 |
- 02 Salipra cloth seat upholstery in Palladium |SL|HL|HLB|
- **O3** Vienna leather seat upholstery[#] in Palladium |HL|HLB|
- 04 Nappa leather seat upholstery# in Black with seams in Ceramique |UL|

Wheels.



- 05
 Steel wheels, 6.5J x 16. With 205 R 16 tyres. |DC|

 06
 Korama alloy wheel, 6.5 J x 16. With 245/70 R 16 tyres. |CE|

 07
 Posadas alloy wheel, 8.0 J x 17. With 245/65 R 17 tyres. |CE6|
- **O8** Manaus alloy wheel, 7.5 J x 18. With 255/60 R 18 tyres. |SL|HL|
- Cantera alloy wheel, 8.0 J x 19. With 255/55 R 19 tyres. |HL|
 Talca alloy wheel, gloss black finish, 8.0 J x 20. With 255/50 R 20 tyres. |HLB|
 Talca alloy wheel, 8.0 J x 20. With 255/50 R 20 tyres. |UL|

[#]Leather appointed seats have a combination of genuine and artificial leather, but are not wholly leather.

Paint finishes.

O1Candy White SolidI B4B4 II DE | CE | CE6 | SL | HL | HLB | UL |

 O2
 Mojave Beige Metallic
 I 1B1B I

 | DE | CE | CE6 | SL | HL |
 I

03 Reflex Silver Metallic I 8E8E I

O4 Ravenna Blue Metallic* | 5Z5Z | | HLB | UL |

 05
 Indium Grey Metallic
 I X3X3 I

 DE | CE | CE6 | SL | HL | HLB | UL |

O6Starlight Blue MetallicI 3S3S I| DE | CE | CE6 | SL | HL |

 O7
 Deep Black Pearl Effect
 I 2T2T I

 | DE | CE | CE6 | SL | HL | HLB | UL |

08 Ravenna Blue Matte*+ 19547 | |UL|

09 Indium Grey Matte*+ 1 9709 I

 10
 Tornado Red Solid
 I G2G2 I

 | HL | HLB | UL |
 I

Peacock Green Metallic* | 8U8U | | UL |

















02

05

*Available on Amarok Ultimate model only.

#Leather appointed seats have a combination of genuine and artificial leather, but are not wholly leather.

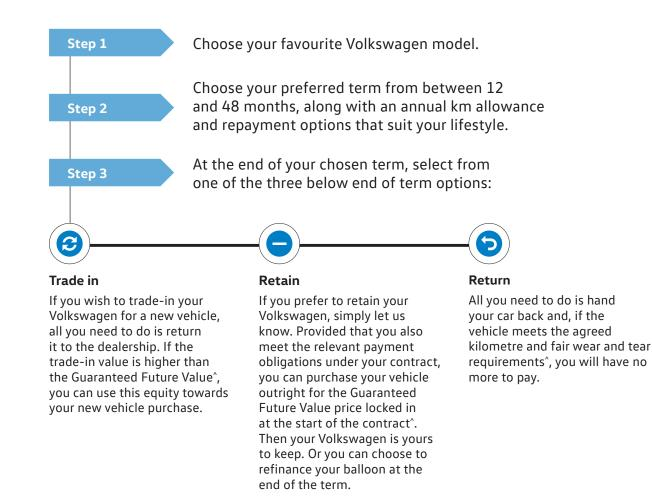
+Matte paint requires special care. If matte paint is not cleaned and maintained properly, the finish may be altered or damaged.

Please note that Metallic, Matte and Pearl affect paint are optional at additional cost. The print process does not allow for exact reproduction of the exterior or the upholstery colours. Not all colours are available with optional body coloured bumpers and/or roof height increases. Please contact your Volkswagen Dealer for further information on colours and upholstery combinations.

Volkswagen Choice

Naturally we understand that your Volkswagen represents a valuable investment, so we understand that you want to maintain it in premium condition. Volkswagen Choice^ is a finance program tailored to the requirements of Volkswagen owners by providing assurance around your Volkswagen's future value[^], whilst offering simple monthly instalment financing options.

Whether you are selecting your new Volkswagen for business or personal use, you can choose the contract term that best suits your requirements. Enjoy the confidence that comes from having locked in a minimum value up front to be attributed to your vehicle at the end of your contract[^]. There are also no account keeping fees with a fixed interest rate.



Volkswagen Choice

Guaranteed Future Value

[^]The Volkswagen Choice Program consists of an option to return the vehicle to Volkswagen Financial Services (VFS)** at the end of the term and require VFS to purchase the vehicle at price known as the Guaranteed Future Value (GFV) as determined by VFS. At the end of the term, you can elect to: (1) trade-in the vehicle; (2) exercise the option to return the vehicle; or (3) retain the vehicle by paying the GFV, which is a lump sum owed to VFS at the end of the loan term after all repayments have been made. You will be liable for any loan contract deficit and additional charges, if you exceed the nominated kilometre allowance and/or the vehicle is not in an acceptable condition. Available on new and demonstrator Volkswagen vehicles for selected models. Contact your nearest Volkswagen dealer to verify eligible vehicles for this program. Fleet, government, rental buyers, hire car and chauffeur companies excluded.

^{**}VFS is trading name of Volkswagen Financial Services Pty Ltd ABN 20 097 071 460, Australian Credit Licence 389344.





At Volkswagen, we pride ourselves on the highest quality standards that come with German engineering.

We back this commitment with a 5 year unlimited kilometre warranty on all new Volkswagen vehicles*.



Every new Volkswagen comes with a 1 year Roadside Assist membership[^].

That's 24 hour roadside assistance, emergency accommodation, car rental and towing as well as property and other assistance, all included for added peace of mind. Volkswagen Care Plans

Volkswagen Care Plans[†] have you covered for your first 3 or 5 scheduled services, providing you significant savings off the total Assured Service Pricing RRP. It's convenient, hasslefree scheduled servicing easily available for purchase at your local Volkswagen Dealer.



Assured Service Pricing[#] gives you the transparency of knowing how much your service will cost up front.

Our Volkswagen Dealers have access to the latest diagnostic equipment and tools. Plus, they use Volkswagen Genuine Parts[®] to ensure your Volkswagen stays a Volkswagen.

You're in safe hands at your Volkswagen Dealer when it comes to servicing.

*Conditions and exclusions apply, see https://www.volkswagen.com.au/en/owners/warranty.html. Your rights under this warranty are provided in addition to, and in some cases overlap with, consumer guarantees under the Australian Consumer Law and do not limit or replace them.

†Volkswagen Care Plans are available at participating Volkswagen Dealers for all models and covers standard items as contained in each scheduled service interval only. These Care Plans can only be purchased prior to the first scheduled service and up to 22,500 km/15 months (whichever occurs first) for all models except Volkswagen Crafter models, which is 30,000 km/15 months (whichever occurs first). The timeframe takes effect from when the vehicle is first reported in our system as 'sold'. Discount structure varies by model. For details of what is not included in a scheduled service, please refer to the program terms and conditions available here: https://www.volkswagen.com.au/en/owners/volkswagen-care-plans.html #Assured Service Pricing applies to the first 5 standard scheduled services of your vehicle which are scheduled to occur at every 15,000 km/12 month interval (whichever occurs first) or for Volkswagen Crafter models only, 20,000 km/12 month interval (whichever occurs first). On or before 31 December each year Volkswagen.com.au/service-pricing-guide.

^VVolkswagen Roadside Assist is provided by AWP Australia Pty Ltd ABN 52 097 227 177 trading as Allianz Global Assistance, under an arrangement with Volkswagen Group Australia Pty Limited ABN 14 093 117 876. Conditions and exclusions apply, see https://www.volkswagen.com.au/en/owners/roadside-assist.html.





The Amarok

Volkswagen Group Australia Pty Ltd 24 Muir Road Chullora NSW 2190 ABN 14 093 117 876

Printed in Australia November 2019 www.volkswagen.com.au

Publication: VWCAMARMY20

Important information

Apple CarPlay[®] is a registered trade mark of Apple Inc. Android Auto[™] is a registered trade mark of Google Inc. MirrorLink[®] is a registered trade mark of Car Connectivity Consortium LLC. Bluetooth[®] is a registered trade mark of Bluetooth SIG Inc.

Volkswagen distributed by Volkswagen Group Australia Pty Ltd (ABN 14 093 117 876) of 24 Muir Road Chullora, NSW 2190. Specifications are as planned at November 2019, for Model Year 2020 and are subject to change without notice or obligation. All information is this brochure are correct at the time of publication, however variations may occur from time to time and Volkswagen, in so far as it is permitted by law to do so, shall not be liable in any way as a result of any reliance by any person on anything contained in this brochure. Authorised Volkswagen Dealers will provide up-to-date information on model application, design feature, prices, and availability on request.